

### **PSE Technology Corporation**

### SPECIFICATION FOR APPROVAL

CUSTOMER	
NOMINAL FREQUENCY	16.000000 MHz
PRODUCT TYPE	TYPE FL 3.2x2.5 SEAM SEALED CRYSTAL
PART NUMBER	FL1600087
CUSTOMER P/N	
ISSUE DATE	May 2, 2012
VERSION	F

APPROVED	PREPARED	QA
Brenda	Clame	Bedrycri
	APPROVED BY CUSTOMER	

Please return one copy with approval to PSE-TW

### **PSE Technology Corporation**

No.2, Tzu-Chiang 5th Rd., Chung Li Industrial Park, Chung Li City, Taoyuan County, Taiwan (R.O.C.) TEL:886-3-451-8888 FAX:886-3-461-3865 http://www.saronix-ecera.com.tw/

- \*Pb-free
- \*RoHS Compliant
- \*HF-Halogen Free
- \*REACH Compliant

A Company of PERICOM Semiconductor Corporation

E0-R-4-014 Rev.E

VER.F 02-MAY-12

#### **VERSION HISTORY**

Version No.	Version Date	Customer Receipt Date	Supplier Receipt Date	Description	Notes
А	Apr. 9, 2012			Initial Release	
В	Apr. 13, 2012			Added individual specs in the note for Frequency Stability	
С	Apr. 18, 2012			Change note of aging spec from 6 years to 10 years	
D	Apr. 24, 2012			Changed Operating Temperature Range from 0~50°C to 0~85°C & updated the note	
Е	Apr. 25, 2012			Added note of Calibration tolerance:Including ±0.1pF CL changes	
F	May. 2, 2012			Revised note of Calibration Tolerance: Including ±1pF CL changes	

VER.F 02-MAY-12

#### **ELECTRICAL SPECIFICATIONS**

Item	Symbol	Specifications	Units	Notes
Nominal Frequency	Fn	16.000000	MHz	
Mode of Oscillation	МО	AT Cut-Fundamental		
Calibration Load Capacitance	CL	20	pF	
Calibration Tolerance	FL	± 15	ppm	at 25°C±3°C. Including ±1pF CL changes
Operating Temperature Range	TR	0 to 85	°C	
Frequency Stability(Frequency Deviation over the Operating Temperature Range)	F/T	± 15	ppm	Reference to the Frequency at 25°C
Operating Drive Level		10	μW	
Maximum Drive Level		250	μW	
Equivalent Series Resistance	ESR	28.9	Ω	Max.
Shunt Capacitance	C0	1.5	pF	Max.
Aging at 25°C	1	± 3	ppm	Max, 1st year
Aging at 25°C		± 10	ppm	Max, 10 years
Storage Temperature		-55 to +125	°C	
Insulation Resistance		500	ΜΩ	Min

Note: The Overall Frequency Deviation is the sum of Calibration Tolerance, Frequency Stability over the Operating Temperature Range and the Aging.

VER.F 02-MAY-12

#### RELIABILITY SPECIFICATIONS

MECHANICAL AND ENVIRONMENTAL RATINGS:

a)FINE LEAK TEST: JESD22-A109 (Condition 1A)

b)GROSS LEAK TEST: JESD22-A109 (Condition C)

c)MOISTURE RESISTANCE: JESD22-A113

d)SHOCK: JESD22-B104 (Condition B)

e)SOLDERABILITY: (RoHS version): J-STD-002

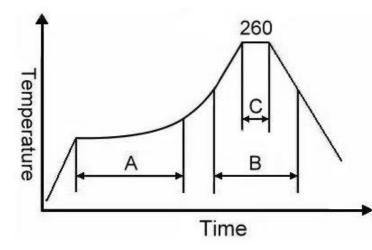
f)VIBRATION: JESD22-B103

g)SOLVENT RESISTANCE: JESD22-B107

h)RESISTANCE TO SOLDERING HEAT (RoHS version): J-STD-020D Table 5.2 Pb free devices (3 cycles max)

#### SUGGESTED IR REFLOW PROFILE

\*As per IPC-JEDEC J-STD-020D



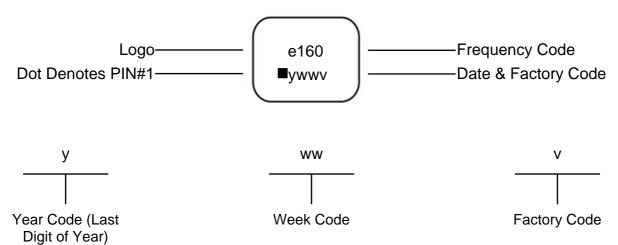
#### Note:

	Stage	Temperature	Time
Α	Preheat	150~200°C	60~120 Sec
В	Primary Heat	217°C	60~150 Sec
С	Peak	260°C	10 Sec

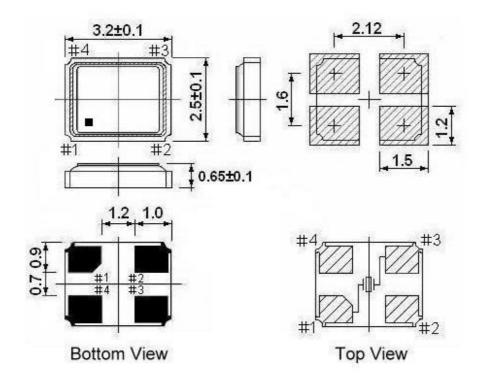
For soldering reflow profile and reliability test ratings go to: http://www.pericom.com/pdf/sre/reflow.pdf

VER.F 02-MAY-12

#### **MARKING**



### MECHANICAL DRAWINGS (Scale: None. Dimensions are in mm.)

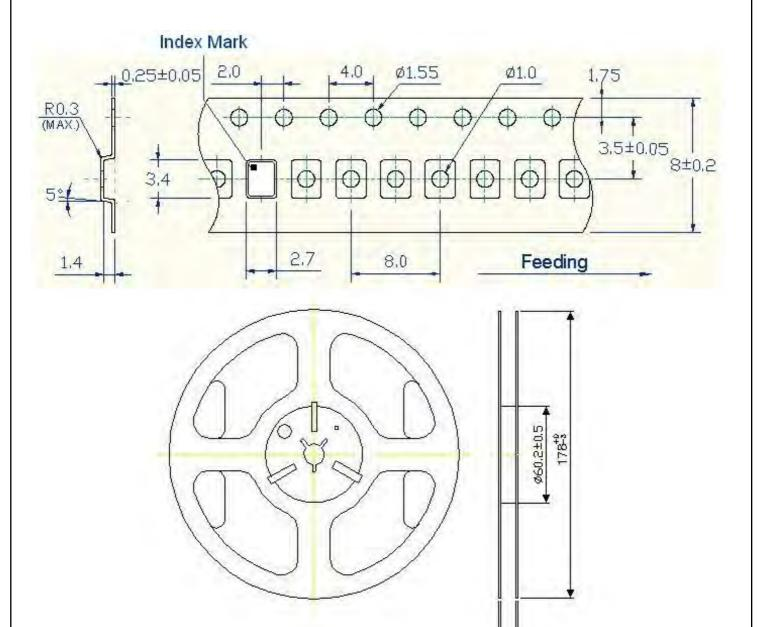


\*\* Recommended - Pin 1 & 3 : CRYSTAL Pin 2 & 4 : GND

- 1. The marking dot denotes Pin#1.
- 2. Pin positions of the drawing is only for reference, and the Pin with chamfer is based on the real product.

VER.F 02-MAY-12

### Tape & Reel



1. 230mm minimum leafer which consist of carrier and/or tape followed by a minimum of 160mm of empty carrier tape sealed with cover tape.

9,0±0,3 12±1.4

2. 160mm minimum trailer of empty carrier tape sealed with cover tape.

VER.F 02-MAY-12

